

SNAP MESH 2025

Very cool and nice snapback with the mesh and plastic closure. In 5 colour combination.



6 PANEL SNAPBACK



FLAT PEAK



RETRO CLOSURE



COTTON SWEATBAND

TECHNICAL SPECIFICATION

Style: Snapback with mesh Front: Structured

Color: Mustard Peak: Flat
Number of panels: 6 Eyelets: Yes
Closure: Specification: --

Material: 60% twill cotton + 40% Size: Universal

polyester Colors: 10

Others: Size: 58cm One size fits all

Packing: 50/200 pieces Weight: 0,10 Kg
Made in: 0,10 Kg

Made in:

CUSTOMIZATION

	Front	Back	Closure	Sides	
 Print Embroidery Heat transfer	x 145x55 x	60x40 100x30 40x40	- - -	x 70x30 x	









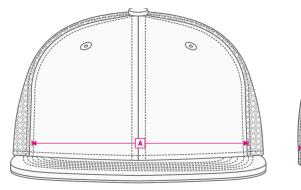


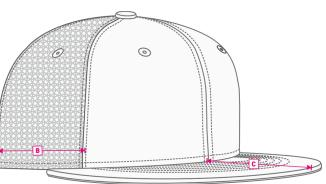


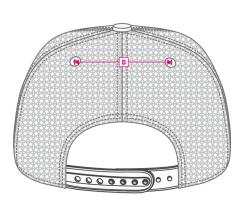
Hand wash/ do not bleach/ do not dry by tumble dryers/ dry flat/ do not iron/ do not dry clean/,do not professional wet clean

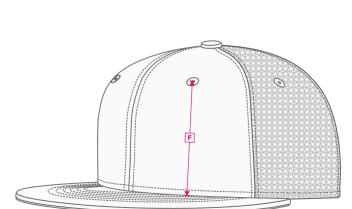


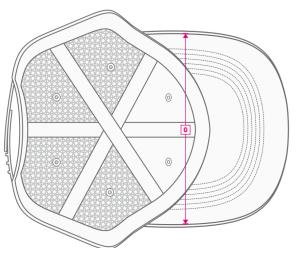












TECHNICAL SIZE

A | FRONT WIDTH 185mm
B | SIDE PANEL WIDTH 90mm
C | DEPTH OF PEAK 72mm
D | EYELETS WIDTH 75mm
E | CLOSURE SIZE 65mm
F | EYELET DISTANCE 90mm
G | PEAK WIDTH 185mm

SNAPBACK COLORWAYS

